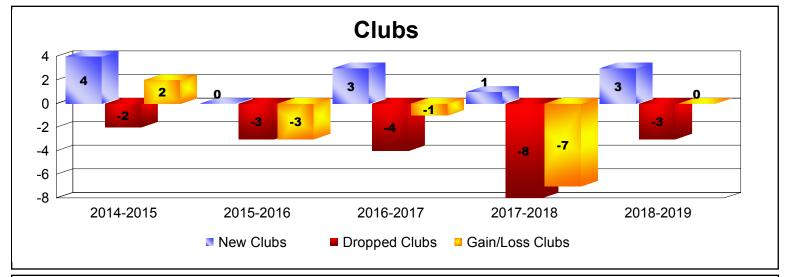
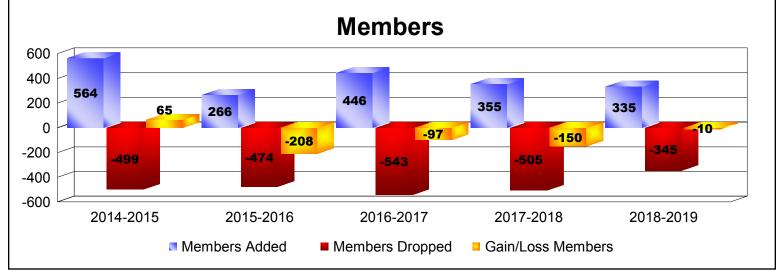
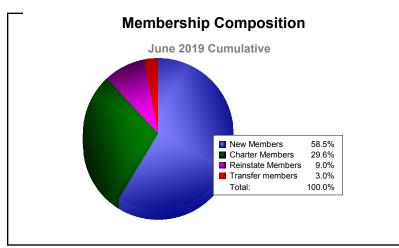
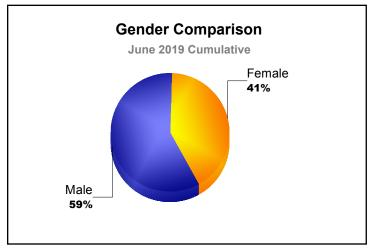
District 2 S4 As of June 2019 Cumulative

Year	New Clubs	Dropped Clubs	Gain/ Loss Clubs	New Members	Charter Members	Reinstate Members	Transfer Members	Total Member Added	Total Members Dropped	Gain/ Loss Members
2014-2015	4	-2	2	389	147	6	22	564	-499	65
2015-2016	0	-3	-3	237	5	7	17	266	-474	-208
2016-2017	3	-4	-1	320	82	18	26	446	-543	-97
2017-2018	1	-8	-7	236	82	17	20	355	-505	-150
2018-2019	3	-3	0	196	99	30	10	335	-345	-10
Average	2	-4	-2	276	83	16	19	393	-473	-80









MBR0065 Page 1 of 1 10/3/2019 3:06:38PM